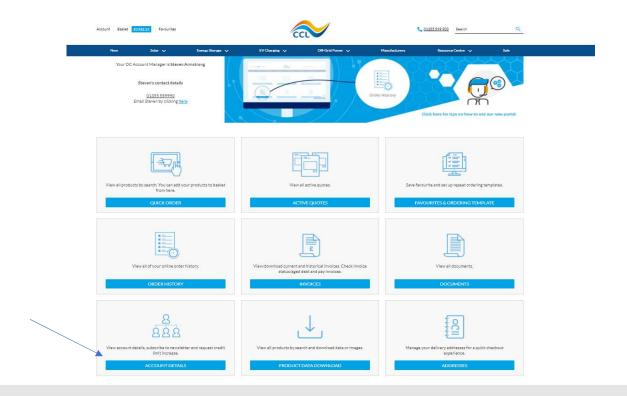



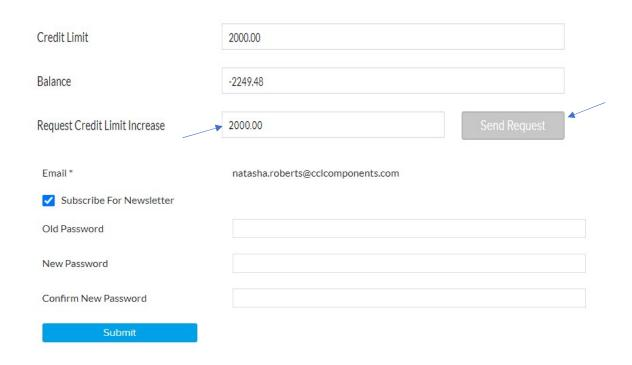
HOW TO USE ACCOUNT DETAILS

Log in to your Account



- Login to your account and you will see your account dashboard with various tiles.
- Click on 'Account Details'





- In this area you will see all your account details.
- You cannot amend your billing name or address due to credit insurance. Please speak to your account manager to organise this.
- You are able to view your credit limit and balance, you can also request a credit limit increase, edit the box and click 'Send Request'. Your account manager will be in contact asap to discuss.
- You can also update your password and subscribe/unsubscribe to our newsletter in this section.